4 cuse



01	LOGO	01.1 Core Logo
		01.2 Secondary Logos
		01.3 Clear Space
		01.4 Logo Colors
		01.5 What not to do
n2	COLORS	02.1 Identity Colors
02	GOLONG	02.2 Secondary Colors
		02.2 Secondary Colors
03	TYPOGRAPHY AND TYPEFACES	
04	DESIGN ELEMENTS	04.1 On Black Background
		04.2 On White Background
05	IMAGE CREATION	05.1 Side Views of Bikes
05	IMAGE CREATION	
		05.2 Detail Pictures
		05.3 Action Pictures
		05.4 What not to Do
06	SPECIAL BRANDS AND LOGOS	06.1 Actionteam
07	BRAND POSTER	






CUBE CORE LOGO

The core logo must be used in all print and digital communications.





01 LOG0

CUBE PORTRAIT LOGO

The portrait logo may only be used in cases where a portait format is absolutely necessary, such as profile pictures for social media usages.



CUBE ICON LOGO





CUBE WORDMARK LOGO


ATTENTION!


The icon and wordmark logo may only be used after approval by CUBE Marketing department.











To preserve the logo's integrity, always maintain a minimum of clear space around the logo. The minimum clear space is defined as the height of the "C" of the CUBE wordmark.





Depending on the background, the logo can be used in white or black.





Do not use the old logo version.



Do not change the position of icon and wordmark.



Do not change the proportions of the logo elements.



Do not change the proportions of the logo elements.



Do not distort the logo.



Do not use outlines.



Do not use gradients for the logo.



Do not use shadows or any other effects for the logo.



Do not colorize the logo.



Do not fill the logo with a photo.



Do not combine the logo with any other graphic elements.



Do not combine the logo with any other wordings.



Do not use any other fonts or effects.



WHITE	BLACK	BLUE	RED
	Pantone Black	Pantone Process Blue	Pantone 485
cmyk 0 0 0 0	cmyk 60 40 20 100	cmyk 100 10 0 10	cmyk 0 95 100 0
web #ffffff	web #000000	web #0086cf	web #ff0d00
YS 701	YS 728	IS 04-4000	YS 715



ACTIONTEAM

SILVER Pantone 877

cmyk 3 1 0 44

web #8a8d8f

YS 9184-1

BLACK

Pantone Process Black

cmyk 0 0 0 100

web #000000

YS 728

BLUE

Pantone Process Blue

cmyk 100 26 0 0

web #0086cf RED

Pantone 485

cmyk 0 95 100 0

web #ff0d00

YS 715

ORANGE

Pantone Orange 021

cmyk 0 53 100 0

web #ff7800

TRAILMOTION

GREY

Pantone Cool Grey 11

cmyk 0 2 0 68

web #525052 **BLACK**

Pantone Black

cmyk 60 40 20 100

web #000000

YS 728

ORANGE

Pantone Orange 021

cmyk 0 53 100 0

web #ff7800



FONT	WEIGHT	HEADLINE TYPEFACES	BODY COPY TYPEFACES
DIN PRO	LIGHT REGULAR BOLD	DIN PRO BOLD DIN PRO BOLD ITALIC DIN PRO BLACK	DIN PRO REGULAR DIN PRO LIGHT
	BLACK	DIN PRO BLACK ITALIC	

The DIN Pro font must be used in all instances where typography is required. Please make sure you have valid licences for the DIN Pro typefaces.


Aa abcdefghijklmnopqrst uvwxyzäöü

a b c d e f g h i j k l m n o p q r s t u v w x y z ß ä ö ü

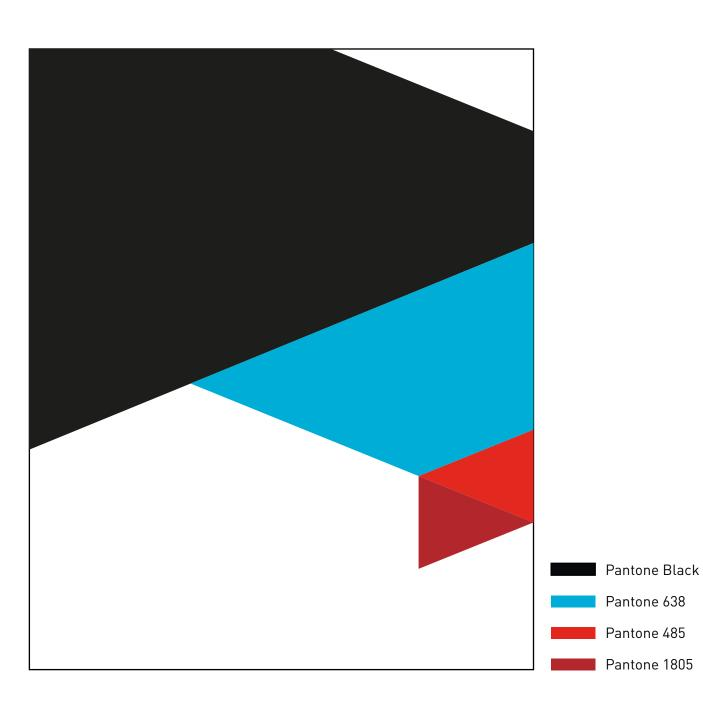
0123456789&@€!\$%/()=?

04 DESIGN ELEMENTS









Please contact us for a design template if you want to use our design elements on white background.





Side views must be shown on white background.

For all side view pictures, a minimum clear space of 1/10 of the width of the bike must be maintained on all sides.

In side view pictures the bike must be shown with shadows.





To ensure the visibility and impact of the bike, do not overlay it with text or any other graphic elements in pictures with black background.





05 IMAGE CREATION

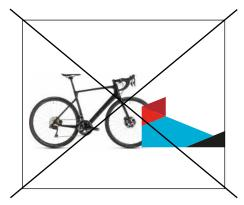
In action pictures, do not overlay the bike or its rider with text or any other graphic elements.



Do not show the bike without shadows in side view pictures.



Do not overlay the bike with text in sideview pictures.



Do not overlay the bike with graphic elements in sideview pictures.



Do not use any other background than white color for the sideview pictures.



Do not use any other background than white color for the sideview pictures.



Do not overlay the bike with text or any other graphic elements in pictures with black background.



Do not overlay the bike or its rider with text or any other graphic elements in action pictures.





ACTIONTEAM CORE LOGO AND SPELLING

RED BLUE

Pantone 485 Pantone Process Blue

cmyk cmyk

0 95 100 0 100 26 0 0

web web #ff0d00 #0086cf





LOGO COLORS

The logo can also be used as mono version in black or white.



CORE LOGO WITH CUBE WORDMARK



The correct spelling is Actionteam or ACTIONTEAM. Do not use Action Team or ACTION TEAM. Do not use the old logo.

4cube

IDENTITY



USAGE OF LOGO





Allowed logo colors: white and black



A minimum of clear space has always to be maintained around the logo.

COLORS

IDENTITY COLORS

WHITE

cmyk 0 0 0 0 web #ffffff

BLACK

Pantone Black cmyk 60 40 20 100 web#000000

BLUE

Pantone Process Blue cmyk 100 10 0 10 web #0086cf

RED

Pantone 485 cmyk 0 95 100 0 web #ff0d00

SECONDARY COLORS

GREY

Pantone Cool Grey 11 cmyk 0 2 0 68 web#525052

SILVER

Pantone 877 cmyk 3 1 0 44 web 8a8d8f

ORANGE

Pantone Orange 021 cmyk 0 53 100 0 web #ff7800

TYPOGRAPHY

Aa

ABCDEFGHIJKLMNOP QRSTUVWXYZÄÖÜ

Attention Please: Double check if anyone reads the whole

stuff carefully. Be the first who sends a mail to Marc.Fuerbringer@cube.eu with the Subject: DOUBLE CHECK and win a special price – money can't buy it.

abcdefghijklmnop qrstuvwxyzßäöü

0123456789&@€!\$%/

FONT

DIN PRO

WEIGHT

REGULAR **BOLD**

BLACK

HEADLINE TYPEFACES
DIN PRO BOLD
DIN PRO BOLD ITALIC

DIN PRO BLACK
DIN PRO BLACK ITALIC

BODY COPY TYPEFACES

DIN PRO REGULARDIN PRO LIGHT